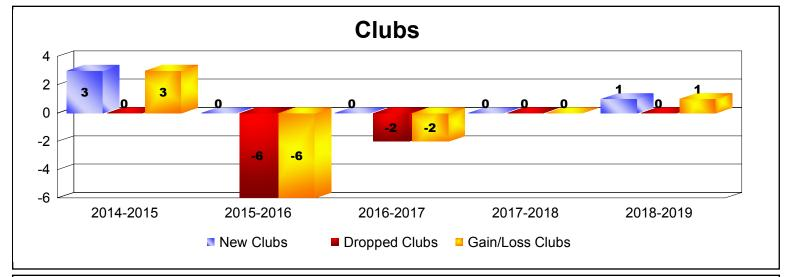
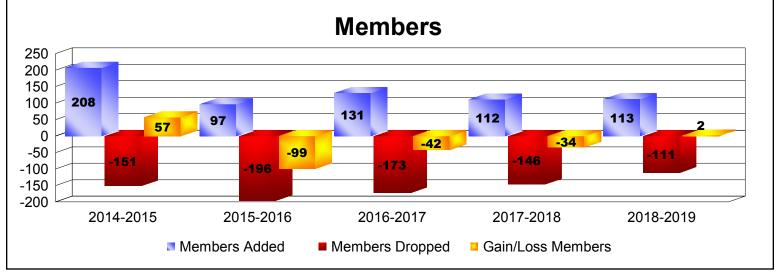
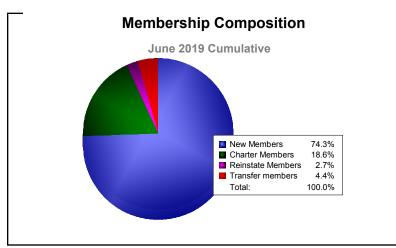
District 34 A

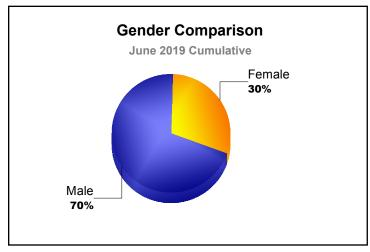
As of June 2019 Cumulative

Year	New Clubs	Dropped Clubs	Gain/ Loss Clubs	New Members	Charter Members	Reinstate Members	Transfer Members	Total Member Added	Total Members Dropped	Gain/ Loss Members
2014-2015	3	0	3	115	74	11	8	208	-151	57
2015-2016	0	-6	-6	89	2	4	2	97	-196	-99
2016-2017	0	-2	-2	122	3	5	1	131	-173	-42
2017-2018	0	0	0	84	12	13	3	112	-146	-34
2018-2019	1	0	1	84	21	3	5	113	-111	2
Average	1	-2	-1	99	22	7	4	132	-155	-23









MBR0065 Page 1 of 1 10/3/2019 3:09:41PM